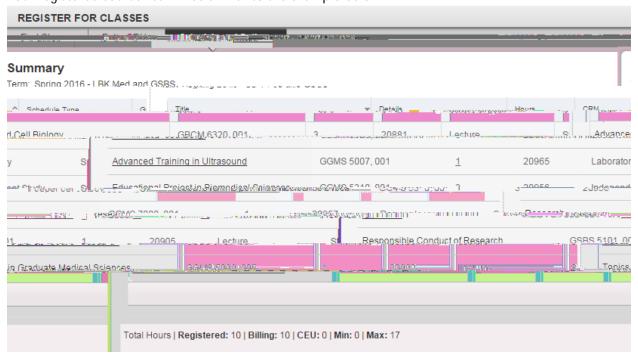
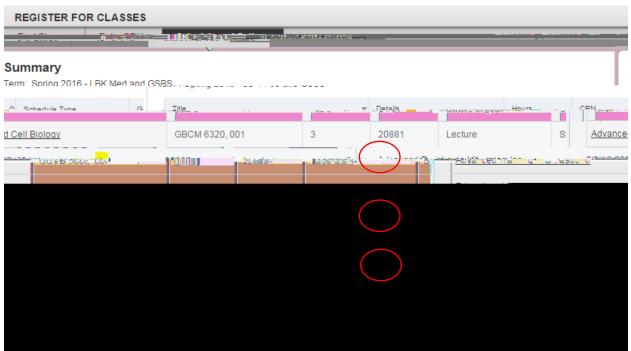
REGISTRATION GUIDE

1.	Log into WebRaider https://webraider.ttuhsc.edu with your eR

7. Your registered course list will be similar to the example below:

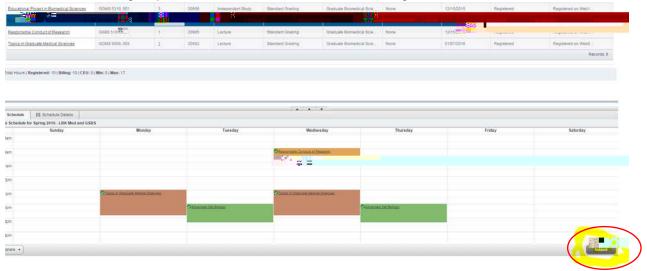


8. Variable credit hour courses will have underlined numbers.



9. Click on the underlined number of the course hours. A text box will open and you may enter the correct number of hours (usually between 1 to 9 hours depending on course).

10. After hours are changed, press the submit button on the bottom right of the screen.



- 11. Your changes will now be saved. If you encounter any errors, please let your student affairs advocate know so they may assist you with your registration issue.
- 12. To view holds:

